

■ Load & Seal® tamper-evident delivery bags

PERFORMANCE FEATURES

- Easy to load
- Tamper-evident closure discourages pilferage and contamination
- Vents to allow steam to escape
- Custom printing, size and gauge are available
- Translucent stock bags also available
- Custom case count available by truckload quantities only



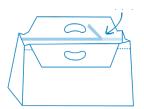






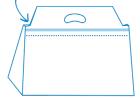
KEY FEATURES

- 1 Inner adhesive strip for easy, secure closure
- 2 Removable strip is BLUE for easy identification
- 3 Specially engineered perforation providing transport strength and easy customer access
- 4 Butterfly vent holes (4 on each side)
- 5 All items are secure with every delivery



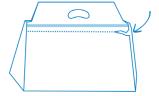
LOADING THE BAG

To load bag, fold down flap without adhesive strip. Pull to remove the strip.



SEALING THE BAG

Fold flap up making sure handle holes are aligned. Press seals together to form bond.



OPENING THE BAG

Tear open bag at perforation line below the seal.



Video instructions on how to load a Load & Seal® tamper-evident delivery bag.

Item#	Bag Size (in.)	Gauge (Mil)	Print	Film Color	Film Type	Bags/Case	Case Weight (Ibs)	Cases/Pallet	Ti/Hi	Bottom Dimensions (in.)
1030667	21 x 17 x 9	1.5	Thank You	Natural	HDPE	500	21.94	36	6 x 6	Squares to 12 x 9









